

Specification

General

The Powerex Laboratory Screw Compressor Enclosure package shall include multiple oil-free rotary screw air compressors modules and associated equipment and an Air Treatment Center Package (shipped separately). Each system is completely tested before shipment and includes:

• Multiple oil-free rotary screw air compressor modules and associated equipment

Air Treatment Center Package includes:

- Corrosion resistant air receiver
- Dual Desiccant air dryers
- Dual filtration system
- Dew point monitor

System installation requirements:

- Main power to each Compressor Module
- Single phase 120 volt utility power to the Air Treatment Center control panel
- For systems with tank mounted separately, wiring of utility power to the tank auto drain from the Air Treatment Center control panel
- Interconnecting plumbing connections between each compressor and tank/dryer skid

Oil-free Rotary Screw Air Compressor Module

The standard assembly includes:

- Patented super rotor screw elements with cooling jackets, flange mounted to gear box with integral oil sump
- Air (or water) cooled intercooler and aftercooler with corrosion resistant centrifugal moisture separators and automatic fail safe drains
- Air intake filter/silencer with replaceable element
- Discharge air check valve and safety relief valve
- Pressure lubrication system with an independent motor driven gear type oil pump, providing pre and post lubrication. Gear box/ oil sump breather and spin on oil filter. Air (or water) cooled oil cooler.
- · Integral base and frame for compressor and drive assembly
- Full sound attenuating enclosure with removable doors
- Load/unload capacity control valve with blow off valve and muffler
- TEFC flange mounted indication motor
- Electrical enclosure with Wye-Delta motor starter mounted and wired
- Allen Bradley PLC (programmable logic controller) microprocessor
- Touch screen operator interface

Each compressor shall include a discharge check valve, isolation valve, air or water cooled aftercooler, a moisture separator with automatic drain, and a high discharge temperature shut down switch. Isolation valve is shipped loose for field installation.

Motor

Each compressor shall be driven by an ODP, NEMA construction motor. Motors are EISA compliant and premium efficient.

Compressor Control Panel

Operation of the compressor and display of essential systems is accomplished with an Allen Bradley PLC and the touch screen display for each compressor. This Programmable Logic Controller and display can easily be programmed to meet varying operating requirements. The control panel shall include a gateway server card and all features listed below:

- Compressor Status Indication
- Hour Meter
- Alarm Bell
- Pressure Indicators
- Temperature Indicators
- Service Requirement Indicators
- Pre-Alarm Indicators
- Remote Input Commands (optional)
- Compressor Safety Shutdown Indications
- Remote Output Status
- Event alarm log
- Manual load/unload switch
- Connection to DCS (remote monitoring capabilities via customer computer system) (Optional)

The master control panel provides power to the ATC dryer skid, monitors, and tank auto drain. The touch screen control panel on each air compressor module has all the alarm contacts and operations for the compressor modules; the Air Treatment Module control panel has a separate control panel on the Air Treatment Module skid.

Optional VFD Control Panel

Each compressor to be equipped with an integrated Allen Bradley VFD motor control to maximize energy efficiency of the compressor under partial load conditions.

Air Receiver

The system shall include an ASME air receiver rated for 200 PSI MAWP. 240 gallon tanks are skid mounted with the Air Treatment Center. 400 gallon and larger tanks are shipped loose and include the same accessories mentioned below. (Accessories may require field installation.) The tank shall be equipped with:

- Sight gauge
- A pressure gauge and a safety relief valve
- 3-valve bypass
- Zero air loss type automatic moisture drain (with manual drain valve back up)

The receiver shall be internally lined for corrosion resistance.



Air Treatment Center

The dryer package is a skid mounted design consisting of the receiver tank (if 240 gal. or less; 400 gal. tanks are shipped loose), dual desiccant air dryers, dual filtration system, dew point monitor, a sample port and all bypass piping. All components are mounted and plumbed together. Piping from the compressor outlet to the tank assembly is to be field furnished and installed. Compressed air from the tank assembly is routed to the Air Treatment Center by field provided and installed piping.

Desiccant Air Dryers

The twin-tower, heatless desiccant air dryer shall yield a pressure dew point of -40 degrees F. The dryer shall be installed and plumbed on a common steel skid to the air receiver (400 gallon and larger tanks are mounted separately). The dryer design shall be of the automatic pressure swing, heatless, regenerative type and shall include a purge muffler for quiet operation.

The filtration system shall consist of 2 stages of filtration mounted and plumbed to the air dryer. The first stage of filtration shall include a .01 micron coalescing pre-filter with element change indicator and automatic condensate drain and installed up-stream of the air dryer. The second stage shall include a 1 micron particulate filter with element change indicator and installed downstream of the air dryer. Activated carbon final filters are optional.

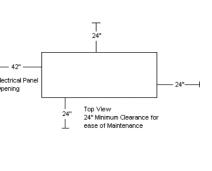
Dryer controls to include dryer alternating timer and slow acting automatic valves to open lag dryer for use based on dew point achieved. Each dryer is factory sized for flow with one compressor unit in reserve.

Dewpoint Monitor

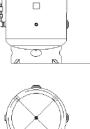
The system-integrated hygrometer shall be equipped with an LCD dewpoint display and high dewpoint alarm with dry contacts connected to main controls panel. The sensor shall include an auto calibration feature to ensure the accuracy of the dewpoint measurement.

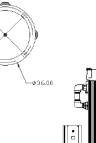


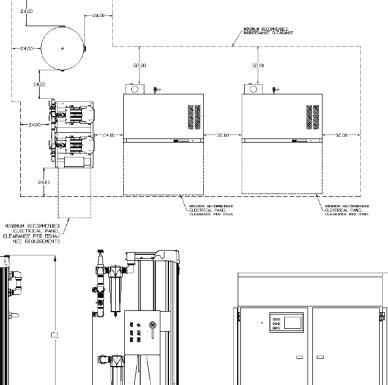
| Dimensions | | | | | | | | | |
|------------|--------|--------|---------|--------|---------|--------|--------|--|--|
| Model | Dim. A | Dim. B | Dim. B1 | Dim. C | Dim. C1 | Dim. D | Outlet | | |
| LDRE0406 | 99″ | 32″ | 67" | 59" | 95″ | 24" | 2″ | | |
| LDRE0507 | 59″ | 32″ | 70″ | 67" | 79″ | 24" | 2″ | | |
| LDRE0607 | 57″ | 40" | 70″ | 67" | 63" | 24" | 2″ | | |
| LDRE0757 | 57" | 40" | 70″ | 67" | 63" | 24" | 2 ½" | | |
| LDRE1007 | 57" | 40" | 70″ | 67" | 77" | 24" | 2 ½" | | |

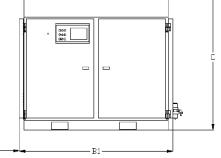












| Laboratory Enclosed Rotary Screw Air Compressor | | | | | | | | | | | |
|---|-----|-----------------------------------|-----------------------------------|------------------------|-------------------------------|---------------------------|------|----------------------|-------------|---------------|--|
| | HP | SCFM @ 125 PSIG ⁽¹⁾ | Tank Size (gal) ⁽²⁾ | BTU/Min ⁽¹⁾ | dB(A) Level ⁽¹⁾ | Rated Amps ⁽²⁾ | | Compressor | Tank Weight | Dryer Package | |
| Model | | | | | | 230V | 460V | Unit Weight (Ibs) | (lbs) | Weight (lbs) | |
| LDRE0406 | 40 | 244 | 240 | 1,930 | 70 | 156 | 78 | 2,480 | - | 1,624 | |
| LDRE0507 | 50 | 344 | 400 | 2,480 | 78 | 196 | 98 | 3,670 | 880 | 1,024 | |
| LDRE0607 | 60 | 446 | 400 | 3,030 | 78 | 228 | 114 | 3,740 | 880 | 1,182 | |
| LDRE0757 | 75 | 584 | 400 | 3,720 | 79 | 278 | 139 | 3,880 | 880 | 1,182 | |
| LDRE1007 | 100 | 800 | 400 | 5,280 | 81 | 354 | 177 | 3,910 | 880 | 1,544 | |

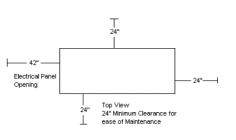
Notes:

- 1 SCFM and dB(A) values are shown with all pumps running
- 2 BTU/Min. and Rated Amps are per compressor unit
- * 240 gal. tanks are skid mounted with ATC (Air Treatment Center); 400 gal. and larger tanks are shipped loose.



NININUN RECOMMENDED NAINTENANCE CLEARANCE

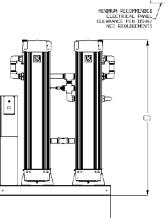
| Dimensions | | | | | | | | | | |
|------------|---------------|-----|---------|--------|---------|--------|--------|--|--|--|
| Model | Dim. A Dim. B | | Dim. B1 | Dim. C | Dim. C1 | Dim. D | Outlet | | | |
| LDRE0406 | 99″ | 32″ | 67" | 59″ | 95″ | 24" | 2″ | | | |
| LDRE0507 | 59" | 32″ | 70″ | 67" | 79″ | 24" | 2″ | | | |
| LDRE0607 | 57″ | 40" | 70″ | 67" | 63" | 24" | 2″ | | | |
| LDRE0757 | 57" | 40" | 70" | 67" | 63" | 24" | 2 ½" | | | |
| LDRE1007 | 57″ | 40" | 70″ | 67" | 77" | 24" | 2 ½" | | | |

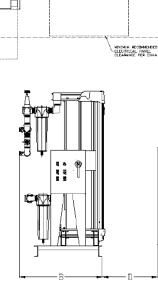


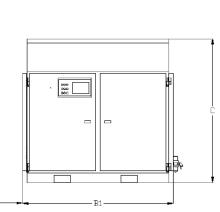












KINDAUN RECONVENDED -ELECTRICAL PANEL CLEARANCE PER OSHA

| Laboratory Enclosed Rotary Screw Air Compressor | | | | | | | | | | | |
|---|-----|-----------------------------------|-----------------------------------|------------------------|-------------------------------|---------------------------|------|----------------------|-------------|---------------|--|
| | | SCFM @ 125 PSIG ⁽¹⁾ | Tank Size (gal) ⁽²⁾ | BTU/Min ⁽¹⁾ | dB(A) Level ⁽¹⁾ | Rated Amps ⁽²⁾ | | Compressor | Tank Weight | Dryer Package | |
| Model | HP | | | | | 230V | 460V | Unit Weight (Ibs) | (lbs) | Weight (lbs) | |
| LDRE0406 | 40 | 244 | 240 | 1,720 | 68 | 148 | 74 | 2,480 | - | 1,624 | |
| LDRE0507 | 50 | 344 | 400 | 2,340 | 74 | 188 | 94 | 3,670 | 880 | 1,024 | |
| LDRE0607 | 60 | 446 | 400 | 2,890 | 75 | 220 | 110 | 3,740 | 880 | 1,182 | |
| LDRE0757 | 75 | 584 | 400 | 3,620 | 75 | 272 | 136 | 3,880 | 880 | 1,182 | |
| LDRE1007 | 100 | 800 | 400 | 4,560 | 77 | 346 | 173 | 3,910 | 880 | 1,544 | |

Notes:

- 1 SCFM and dB(A) values are shown with all pumps running
- 2 BTU/Min. and Rated Amps are per compressor unit
- * 240 gal. tanks are skid mounted with ATC (Air Treatment Center); 400 gal. and larger tanks are shipped loose.