
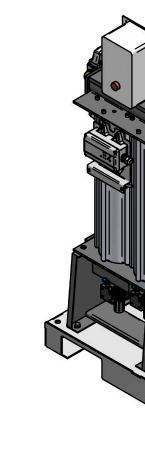
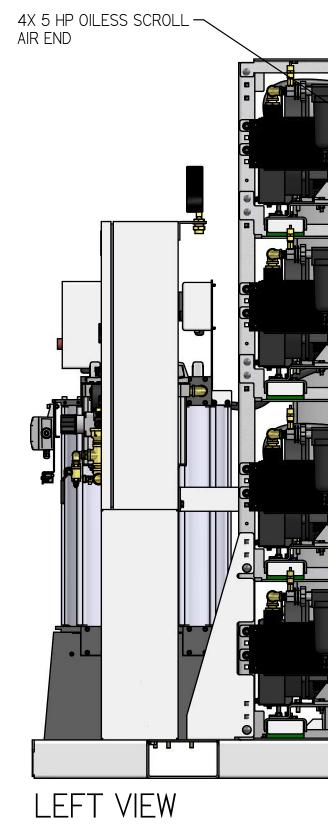


| <u>٦</u> | REVISION | NOTES | |
|---------------------------|--|--|------------------------------|
| | DESCRIPTION | ECN | PR/NOR |
| L | PRODUCTION RELEASE | PXEC0169 | N/A |
| | | | |
| | | | |
| | | | |
| | | | |
| · · · | | | |
| | | | |
| | | | |
| | | | |
| | | | |
| | | | |
| | | | |
| | | | |
| | | | |
| | | | |
| | | | |
| | | | |
| | | | |
| | | | |
| ISO VIEW | | | |
| | | | |
| \sim 2 in NPT AIR INLET | | | |
| | | | |
| | | | |
| | | | |
| | | | |
| | | | |
| | | | |
| | | | |
| | | | |
| | | | |
| 74.61 | | | |
| | | | |
| | NOTES: | | |
| | I. APPROX SYSTEM WEIGHT: 212 2. 24" MINIMUM MAINTENANCE | CLEARANCE RECOM | |
| | ALL SIDES. CLEARANCE FOR CO ACCORDANCE WITH OSHA/NEC | REQUIREMENTS | |
| | STAND YI4.3 I | NGS TO CONFORM TO CURRENT REVISIO ARDS: VIULTI AND SECTIONAL VIEW DWGS DIMENSIONING AND TOLERANCING | IN UF THE FOLLOWING ANSI |
| | TOLERANCES NOT SPECIFIED SOLID EDGE DRAWING 0.XX ± 01 | DO NOT SCALE DR DIMENSIOI | |
| | CONFIDENTIAL DISCLOSURE | HEET I OF 5 | SCALE I:10 |
| | This drawing is the property of POWEREX of the SCOTT FETZER COMPANY and is subject to return on demand. Its contents are confidential and must not be copied or submitted to | lek 10/1/2018 | , LU UN FILL IN FLM |
| | outside parties for use or examination. ITEM ID: 716198 | E <u>POWE</u> | |
| | MATERIAL: SEE PART NOTES DESCRIPTION DESCRIPTION | | ON OH 45030 REVISION SIZE |
| | MEDICAL OPEN SCROLL MSDIC SYSTEM IO HP DUPLEX 120 TANK | JA4 | |
| | | | · · · · · |

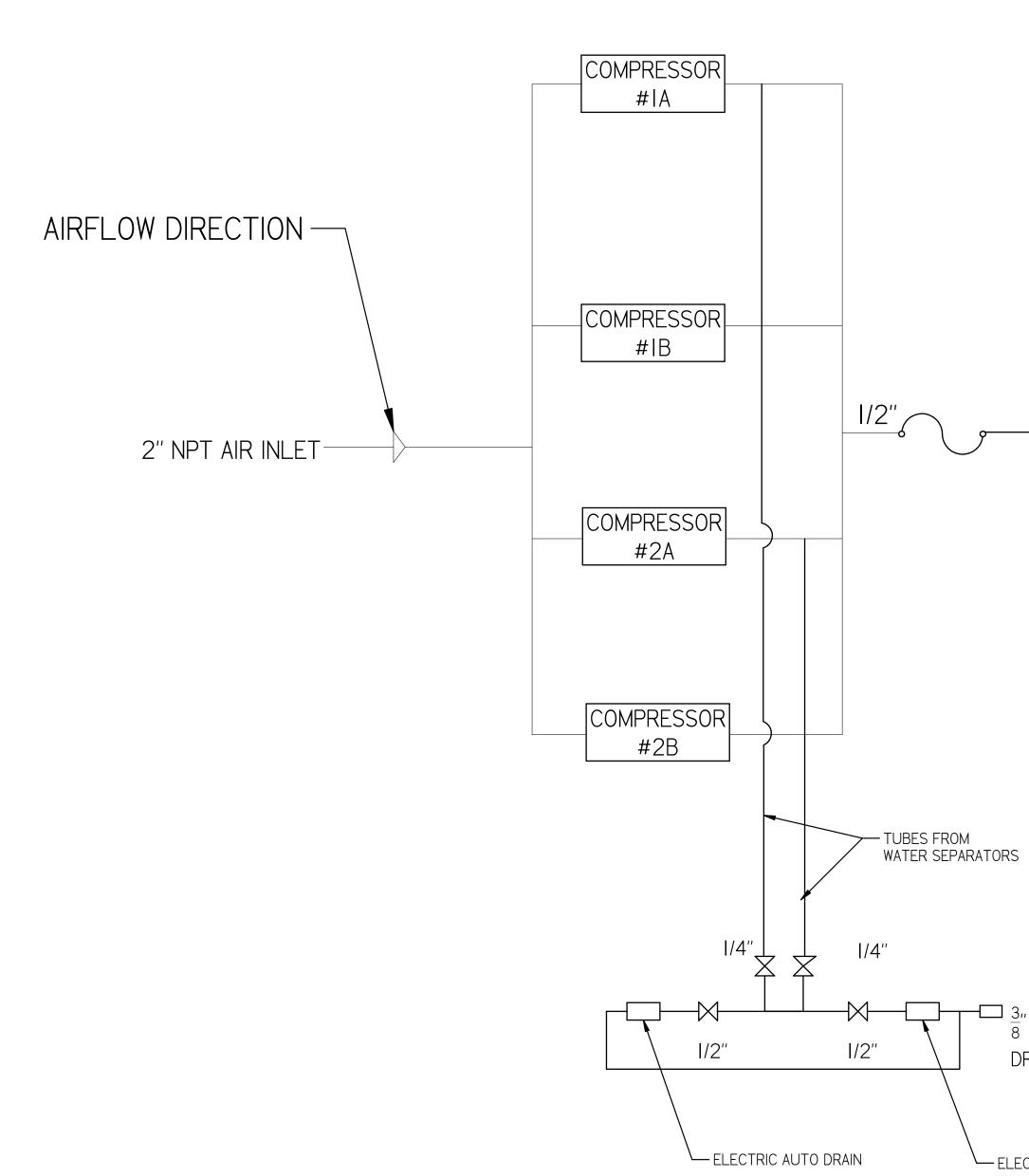




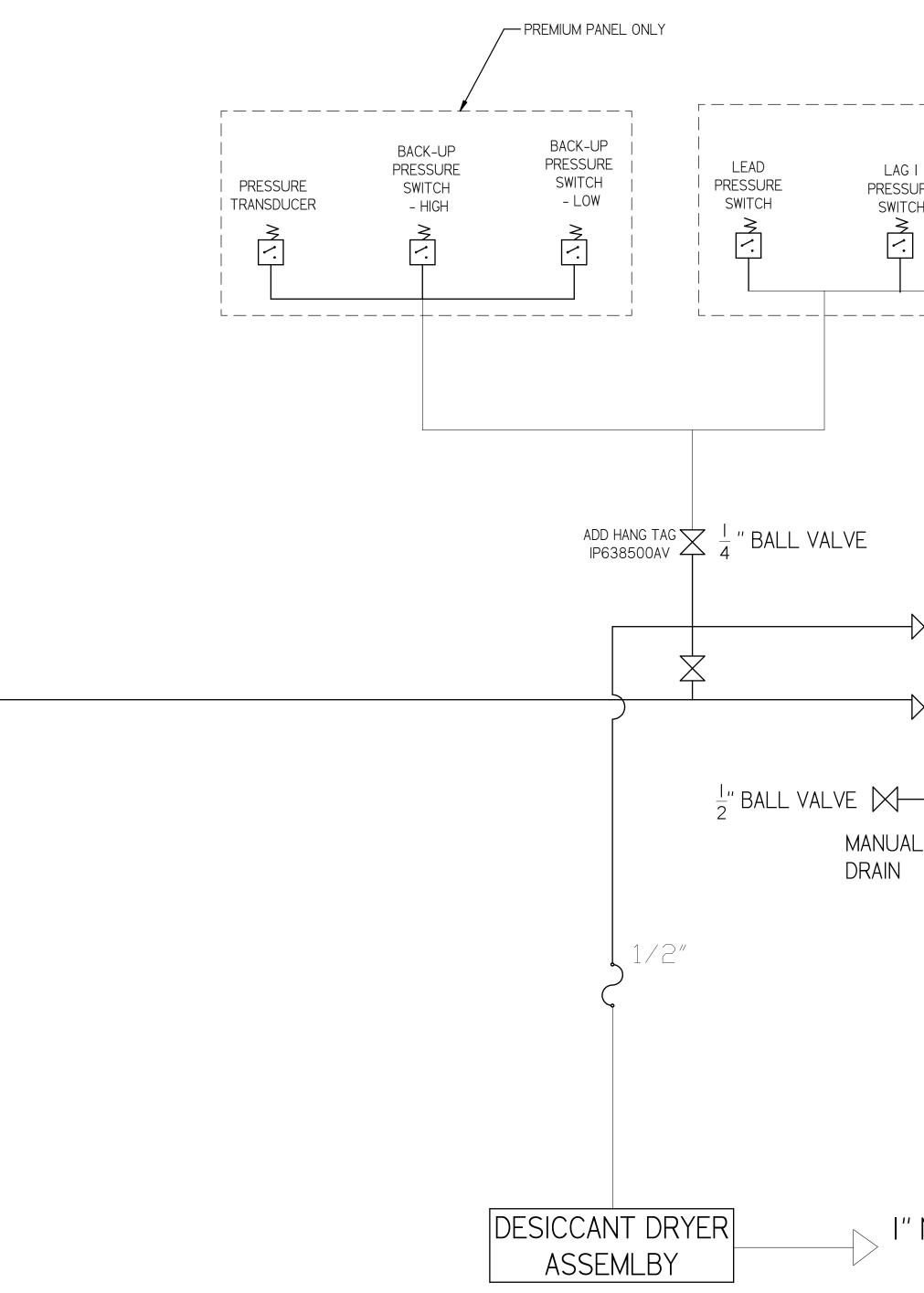
ISC



| | REVISION NOTES | | | |
|----------------|---|---|--------------------------|--|
| F | DESCRIPTION | ECN | PR/NOR | |
| L | PRODUCTION RELEASE | PXEC0169 | N/A | |
| | | | | |
| | | | | |
| | he | | | |
| S. | | | | |
| | | | | |
| | | | | |
| | | | | |
| | | | | |
| | | | | |
| | | | | |
| | | | | |
| | | | | |
| | | | | |
| | | | | |
| | | | | |
| | | | | |
| | | | | |
| VIEW | | | | |
| | | | | |
| | | | | |
| 2 IN NPT INLET | | | | |
| | | | | |
| | | | | |
| | | | | |
| | | | | |
| | | | | |
| | | | | |
| | | | | |
| | | | | |
| | l | | | |
| | | | | |
| | | | | |
| | NOTES: I. APPROX SYSTEM WEIGHT: 212 | 23 L B | | |
| | 2. 24" MINIMUM MAINTENANCE ALL SIDES. CLEARANCE FOR C | CLEARANCE RECON ONTROL PANELSHA | | |
| | STAND | NGS TO CONFORM TO CURRENT REVISIO DARDS: | IN OF THE FOLLOWING ANSI | |
| | | DULTI AND SECTIONAL VIEW DWGS DIMENSIONING AND TOLERANCING | AWING FOR | |
| | 0.XX ± .01 DRAWING 0.XXX ± .005 INCH S | DIMENSION | | |
| | CONFIDENTIAL DISCLOSURE This drawing is the property of POWEREX of the SCOTT FETZER | | ALS ON FILE IN PLM | |
| | COMPANY and is subject to return on demand. Its contents are confidential and must not be copied or submitted to outside parties for use or examination. | ilek 10/1/2018 | | |
| | ITEM ID: 716198 | ISO PRODUCTION DRIVE, HARRIS | ON OH 45030 | |
| | SEE PART NOTES DESCRIPTION MEDICAL OPEN SCROLL MSDIC | (888) 769-7979 NUMBER | REVISION SIZE A D | |
| | SYSTEM 10 HP DUPLEX 120 | | т II) | |



MSDI0A4 MEDICAL OPEN SCROLL SYSTEM IO HP DUPLEX 120 TANK SYSTEM FLOW DIAGRAM



 $\frac{3}{3}$ " FTP TO FLOOR DRAIN

ELECTRIC AUTO DRAIN

| | REVISION | NOTES | |
|----------------------------------|--|-------------------------------|-------------------------|
| | DESCRIPTION | ECN | PR/NOR |
| L | PRODUCTION RELEASE | PXEC0169 | N/A |
| | | | |
| | | | |
| | | | |
| | | | |
| | | | |
| | | | |
| | | | |
| | | | |
| | | | |
| | | | |
| | | | |
| PRESS. GAUGE | | | |
| 0-200 PSI (GA031400AV) | | | |
| | | | |
| | | | |
| | | | |
| PRESS. | | | |
| GAUGE PRESS. 0-200 PSI RELIEF | | | |
| (GA031901AV) 140 PSI | | | |
| | | | |
| | | | |
| | | | |
| | | | |
| | | | |
| | | | |
| | | | |
| ├──┤ | 7 | | |
| | | | |
| | SIGHT | | |
| | GAUGE | | |
| | | | |
| $\frac{1}{2}$ " BALL | VALVE | | |
| — — — | | | |
| | RIC AUTO DRAIN | | |
| | | | |
| | | | |
| $\frac{1}{4}$ " FNPT TO | | | |
| FLOOR DRAIN | | | |
| | | | |
| | STAND YI4.3 | MULTI AND SECTIONAL VIEW DWGS | ON OF THE FOLLOWING ANS |
| PT AIR OUTLET | TOLERANCES NOT SPECIFIED SOLID EDGE | DIMENSIONING AND TOLERANCING | |
| | 0.XX ± .01 DRAWING 0.XXX ± .005 INCH C | DIMENSIO | NS SCALE I:I |
| | CONFIDENTIAL DISCLOSURE This drawing is the property of POWEREX | | VALS ON FILE IN PL |
| | of the SCOTT FETZER COMPANY and is subject to return on demand. | lek 10/1/2018 | |
| | outside parties for use or examination. | | |

ITEM ID: 716198

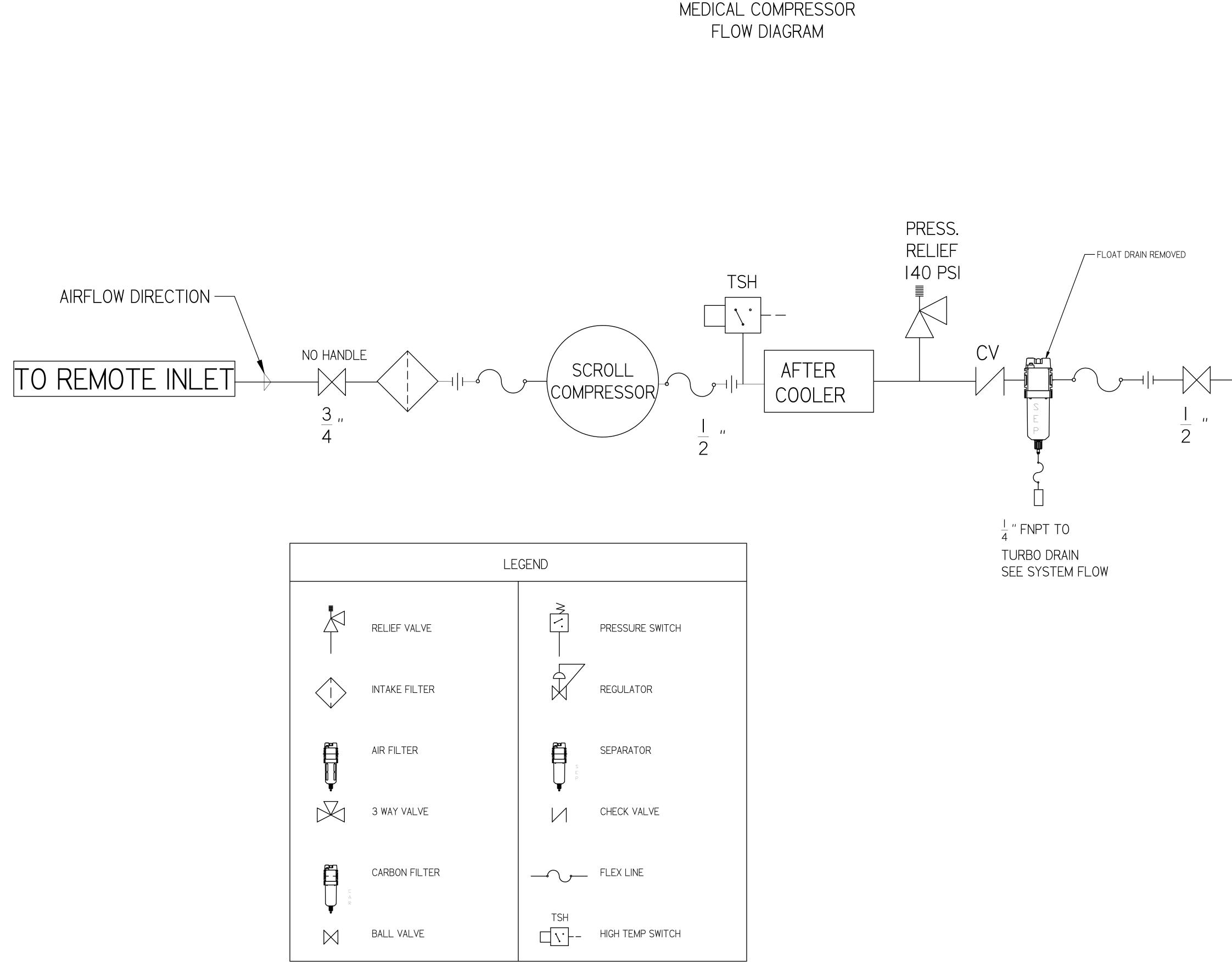
MATERIAL SEE PART NOTES DESCRIPTION MEDICAL OPEN SCROLL SYSTEM IO HP DUPLEX 120 TANK

<u> GPOMEREX</u>

REVISION А

D

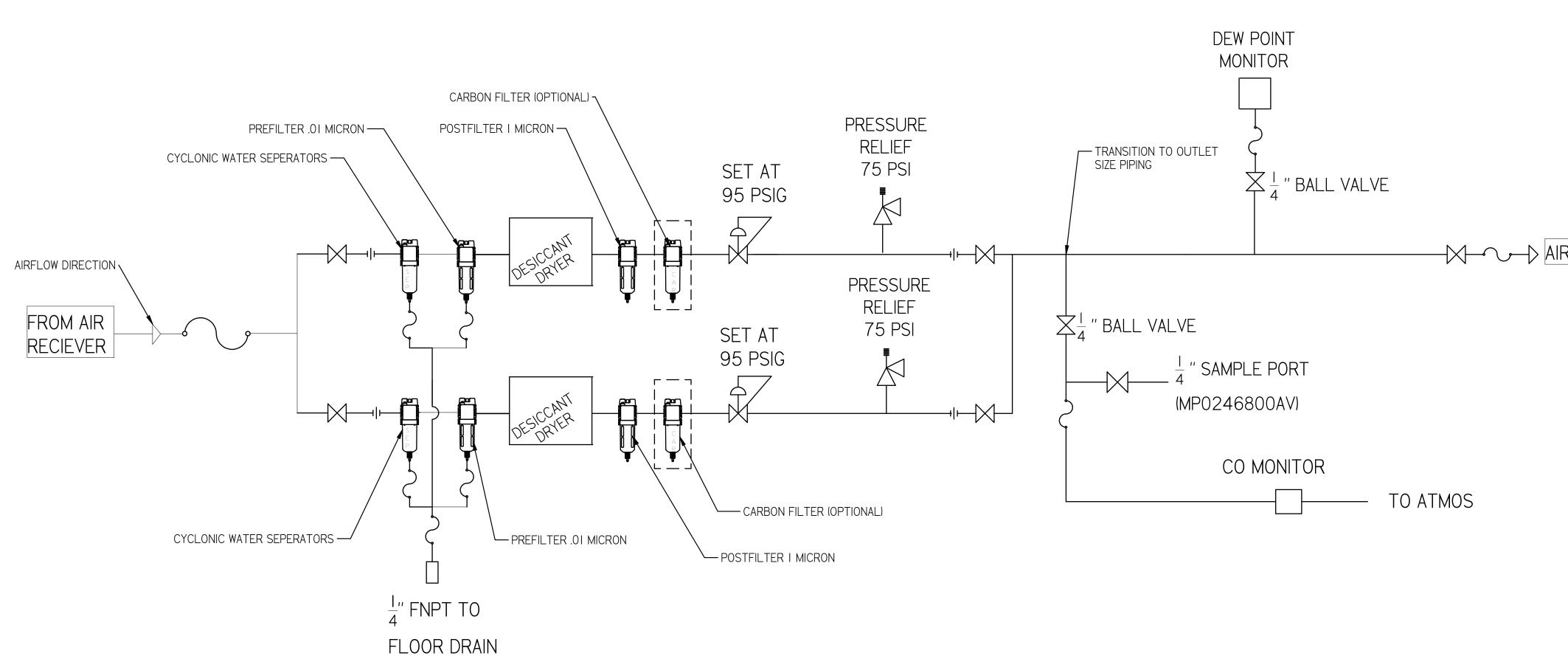
DRAWING NUMBER



MEDICAL OPEN SCROLL SYSTEM IO HP DUPLEX I20 TANK MEDICAL COMPRESSOR FLOW DIAGRAM

| | DESCRIPTION | ECN | PR/NOR |
|-------------------|--|--|--------------------------------------|
| | PRODUCTION RELEASE | PXEC0169 | N/A |
| - <u>TO DISCH</u> | ARGE TRE | | |
| | SYMBOL LEGEND | DRAWINGS TO CONFORM TO CURRENT REVISI STANDARDS: Y14.3 MULTI AND SECTIONAL VIEW DWGS | ON OF THE FOLLOWING ANSI |
| | TOLERANCES NOT SPECIFIED SOLID EDGE DRAWING | Y14.5 DIMENSIONING AND TOLERANCING DO NOT SCALE DE DIMENSIO | |
| | $\begin{array}{c c} 0.001 \\ \hline 0.0001 \\ \hline 0.0$ | SHEET 4 OF 5 | SCALE I:I |
| | CONFIDENTIAL DISCLOSURE This drawing is the property of POWEREX of the SCOTT FETZER COMPANY and is subject to return on demand. Its contents are confidential and must not be copied or submitted to | AUTHOR ORIGINATION DATE APPRO ASoulek 10/1/2018 | VALS ON FILE IN PLM |
| | outside parties for use or examination. ITEM ID: 716198 MATERIAL: | <u>EPOW</u> | |
| | SEE PART NOTES DESCRIPTION MEDICAL OPEN SCROLL | 150 PRODUCTION DRIVE, HARRI 18881 769-7979 DRAWING NUMBER MSDIOA4 | SON OH 45030 REVISION SIZE A D |
| | SYSTEM 10 HP DUPLEX 120 TANK | | |

REVISION NOTES



| PIPE SIZE CHART | | | |
|-----------------|---------------------|------------------|--|
| PUMP COUNT | DRYER PLUMBING SIZE | OUTLET PIPE SIZE | |
| 2 | 1/2" | I/2" | |
| 3 | 1/2" | " | |
| 4 | 1/2" | " | |
| 6 | [" | I-I/2" | |
| 8 | [" | I-I/2" | |
| 9 | [" | I-I/2" | |
| 12 | I-I/2'' | 2" | |
| 15 | I-I/2" | 2" | |
| 18 | I-I/2" | 2" | |

MSDI0A4 MEDICAL OPEN SCROLL SYSTEM IO HP DUPLEX 120 TANK MEDICAL DRYER FLOW DIAGRAM

| | REVISION NOTES | | | | | | |
|-----------|--|--|---------------------------|---|-----------|-----------------|---------|
| | DESC | RIPTION | | ECI | | PR/NO | DR |
| | PRODUCTI | ON RELEASE | - | PXECC | 169 | N/A | |
| | | | | | | | |
| | | | | | | | |
| | | | | | | | |
| | | | | | | | |
| | | | | | | | |
| | | | | | | | |
| | | | | | | | |
| | | | | | | | |
| | | | | | | | |
| | | | | | | | |
| | | | | | | | |
| | | | | | | | |
| | | | | | | | |
| | | | | | | | |
| | | | | | | | |
| | | | | | | | |
| IR OUTLET | | | | | | | |
| | | | | | | | |
| | | | | | | | |
| | | | | | | | |
| | | | | | | | |
| | | | | | | | |
| | | | | | | | |
| | | | | | | | |
| | | | | | | | |
| | | | | | | | |
| | | | | | | | |
| | | | | | | | |
| | | | | | | | |
| | | | | | | | |
| | | | | | | | |
| | | | | | | | |
| | | | | | | | |
| | | | | | | | |
| | | | | | | | |
| | SYMBOL LEGEND | | STANDARDS: YI4.3 MULTI | CONFORM TO CUP AND SECTIONAL VIE IONING AND TOLER | EW DWGS | OF THE FOLLOWIN | NG ANSI |
| | TOLERANCES NOT SPECIFIED | SOLID EDGE DRAWING | | DO NOT S D | CALE DRA | | |
| | 0.XXX ± .005 2 ± .5 CONFIDENTIAL D | INCH | | ET 5 OF 5 | | SCALE | : |
| | This drawing is the pro- of the SCOT COMPANY and is subject Its contents are confider | operty of POWEREX T FETZER to return on demand. ntial and must not be | | 0RIGINATION DATE | APPROVA | LS ON FILE | IN PLM |
| | copied or sub outside parties for us ITEM ID: 716198 | omitted to | | P0) | L V/15 | | R |
| | MATERIAL: SEE PART NOTES DESCRIPTION | S | | | | | SIZE |
| | MEDICAL OPEN S SYSTEM 10 HP D | SCROLL DUPLEX 120 | MSD10A4 | - • | | A | |
| | TANK | | | | | | |