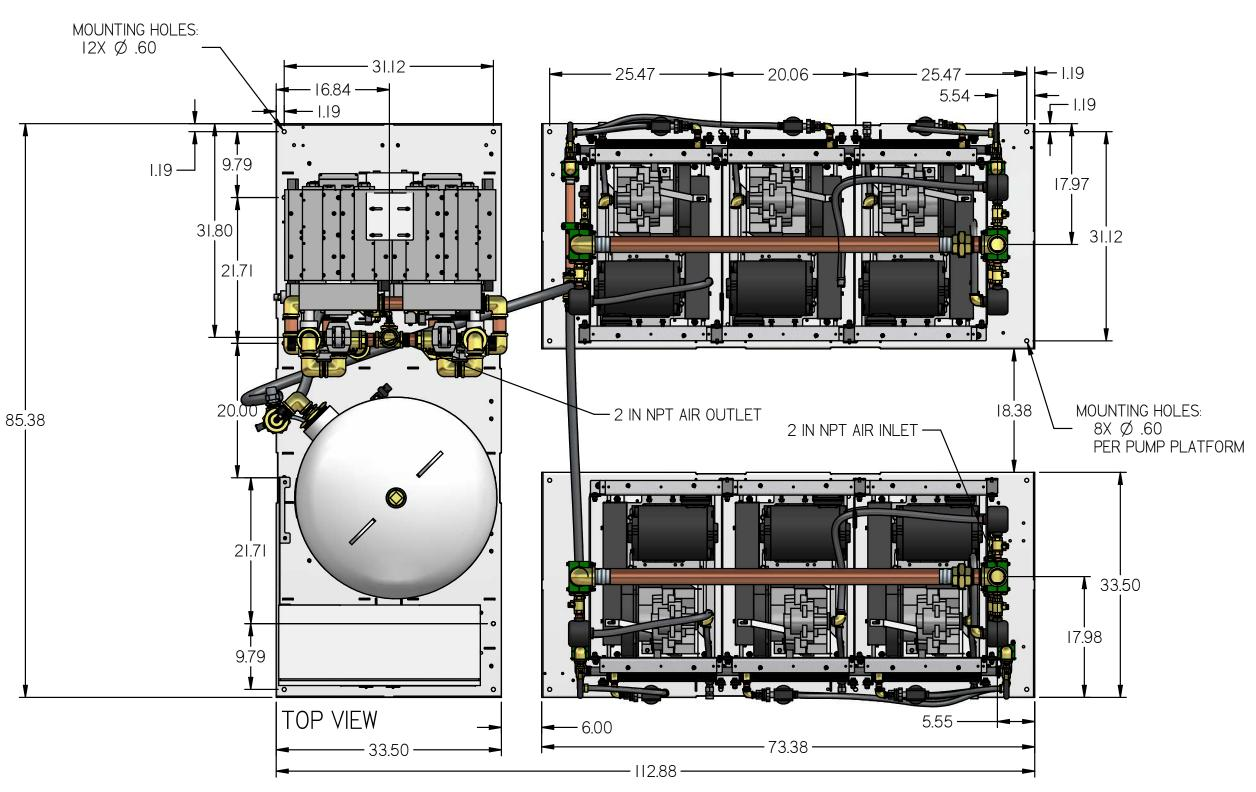
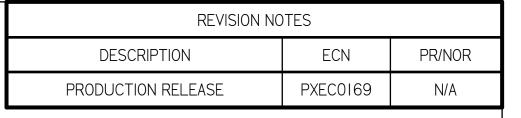
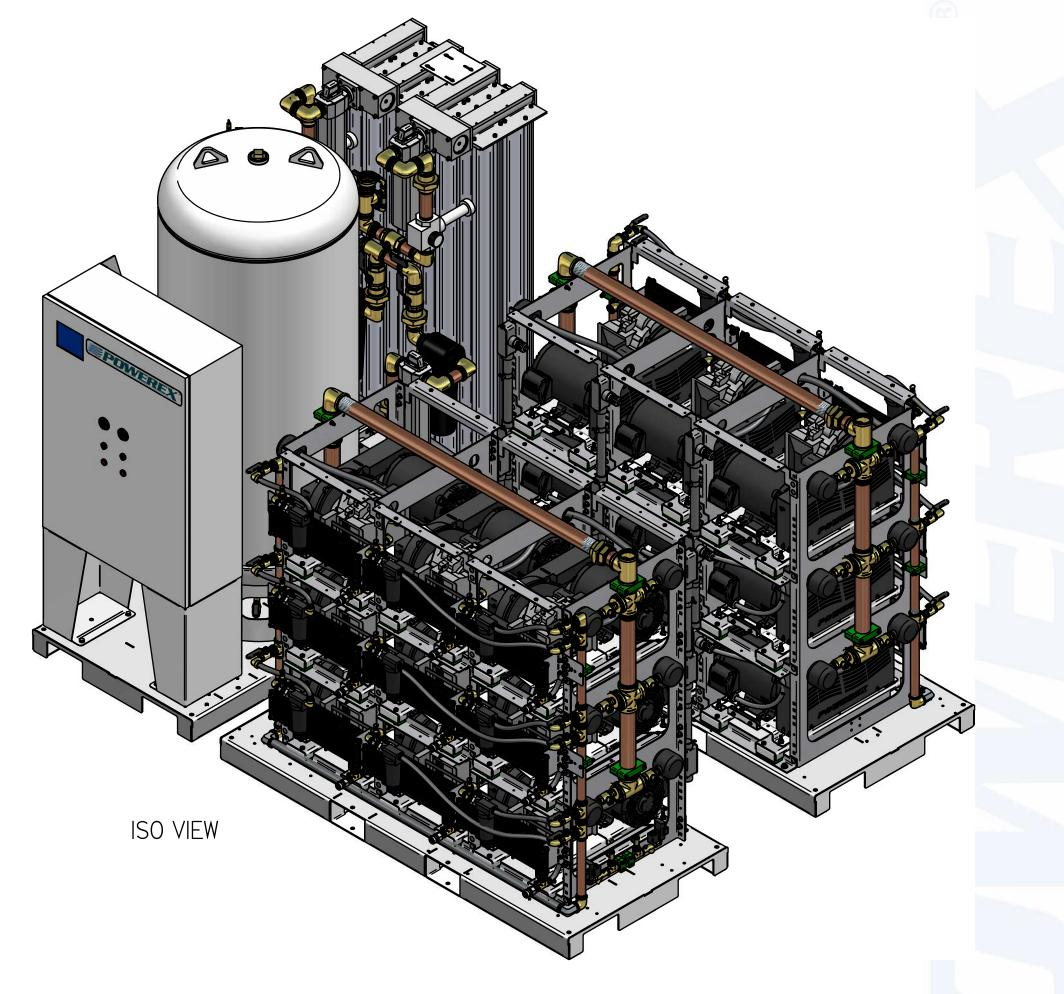
MSHI5A5

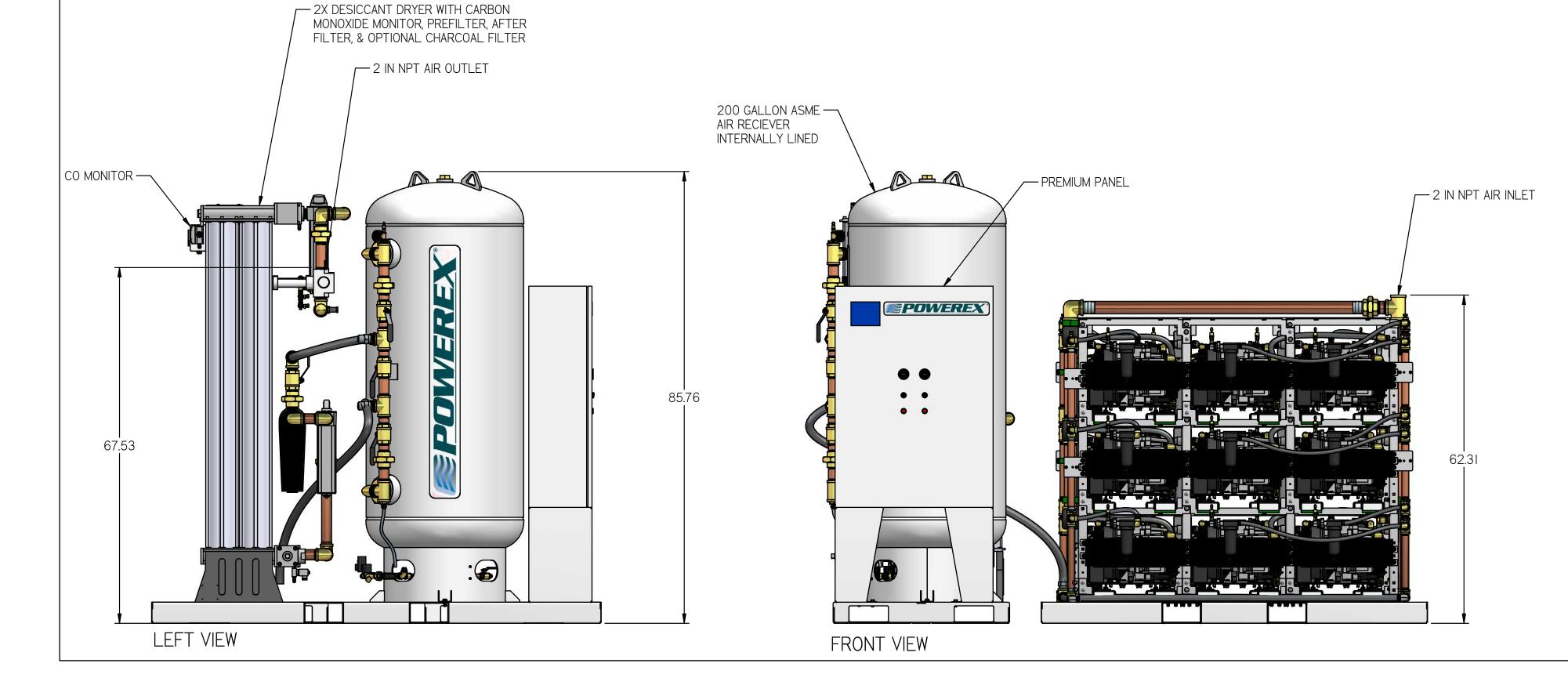
MED SCROLL 15 HP HEXAPLEX WITH 200 GALLON AIR RECIEVER

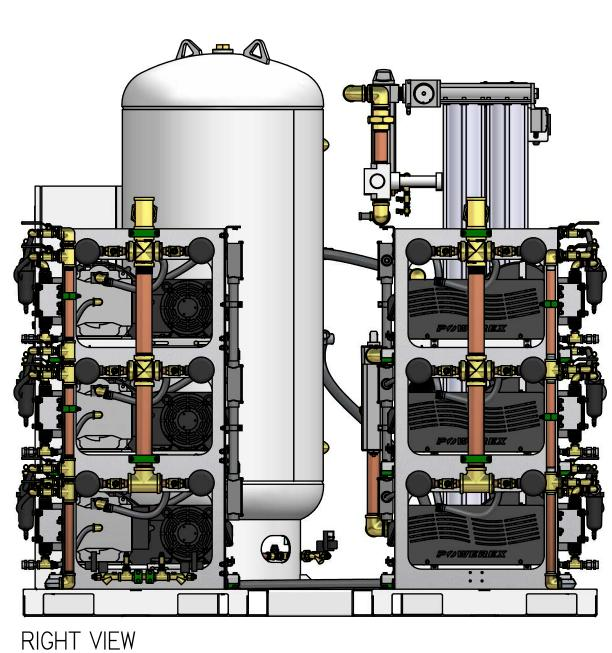
PREMIUM PANEL







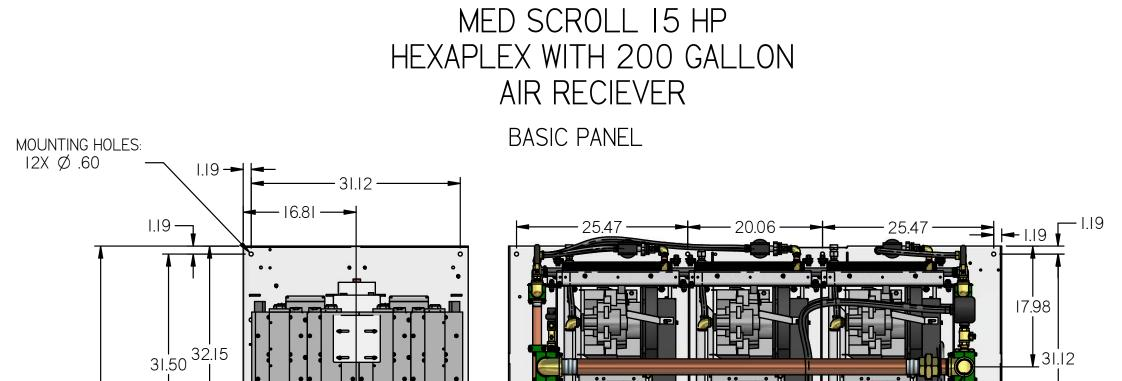




NOTES:
I. APPROX SYSTEM WEIGHT: 7753 LB
2. 24" MINIMUM MAINTENANCE CLEARANCE RECOMMENDED
ALL SIDES. CLEARANCE FOR CONTROL PANELSHALL BE IN
ACCORDANCE WITH OSHA/NEC REQUIREMENTS

YMBOL LEG	END		DRAWINGS TO CONFORM TO CURRENT REVISION OF THE FOLLOWING ANSI STANDARDS: Y14.3 MULTI AND SECTIONAL VIEW DWGS Y14.5 DIMENSIONING AND TOLERANCING						
TOLERANCES NOT SPECIFIED		SOLID EDGE DRAWING	DO NOT SCALE DRAWING FOR DIMENSIONS						
0.XX ±	.01	Brutinito							
0.XXX ±	.5	INCH	SHEET I OF 5			SCALE	1:14.2		
CONFIDENTIAL DISCLOSURE This drawing is the property of POWEREX of the SCOTT FETZER COMPANY and is subject to return on demand. ts contents are confidential and must not be copied or submitted to outside parties for use or examination.			AUTHOR	ORIGINATION DATE	APPROVA	APPROVALS ON FILE IN PLM			
			ASoulek	11/5/2018					
EM ID: 16500				PO	WIS	NE			
aterial: SEE PAF	RT DRAW	INGS	ر م	I50 PRODUCTION (88	DRIVE, HARRISON 8) 769-7979	M M O L O			
MED SCROLL 15 HP HEXAPLEX MITH 200 GALLON AIR RECIEVER			DRAWING NUME MSHI5A5			REVISION B	SIZE		

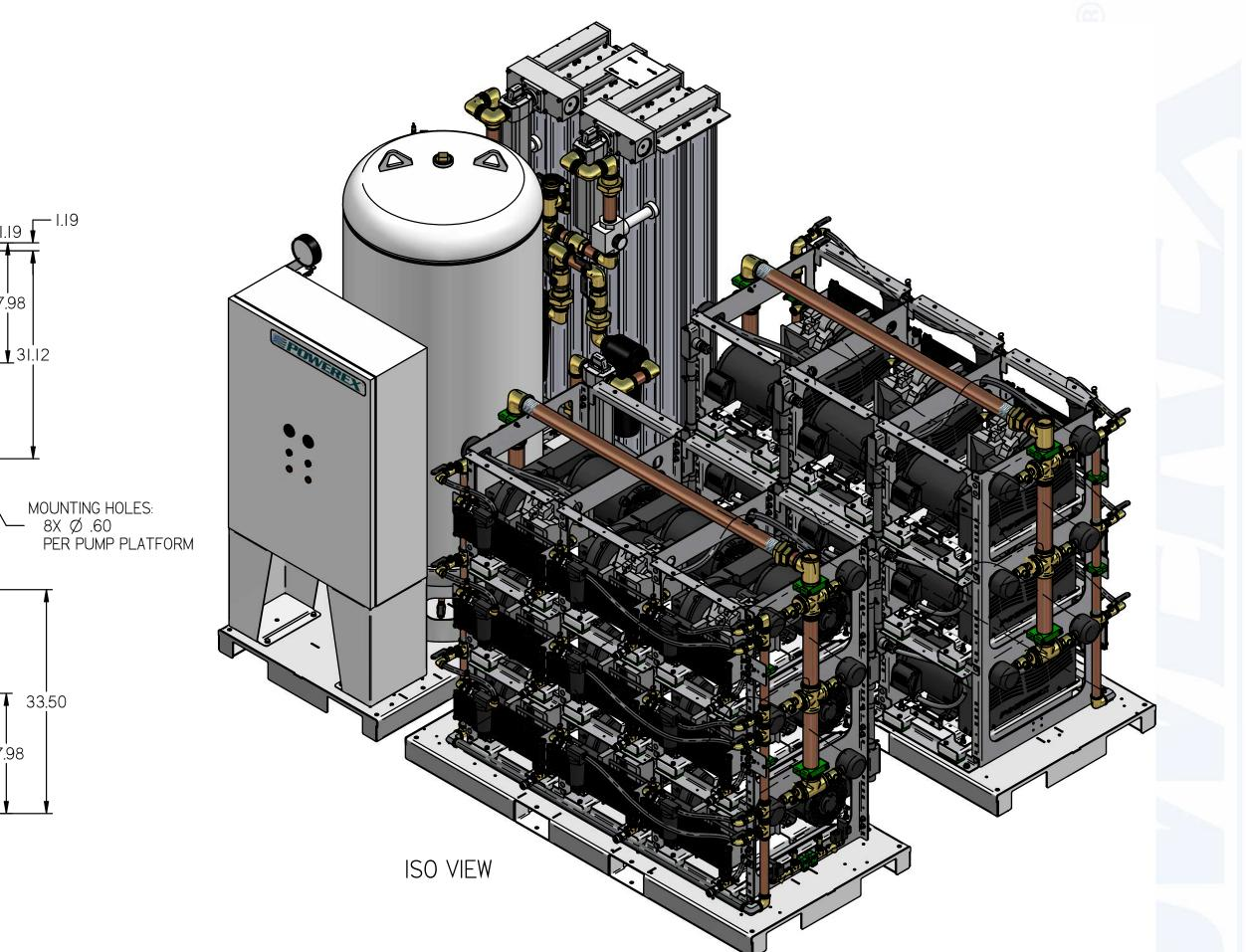


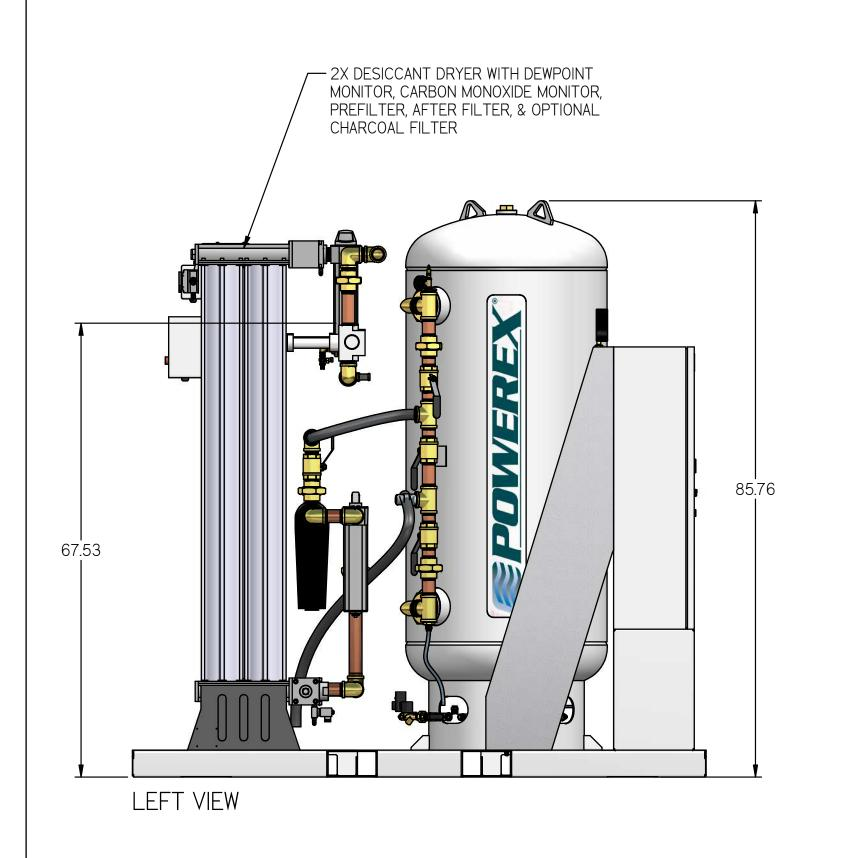


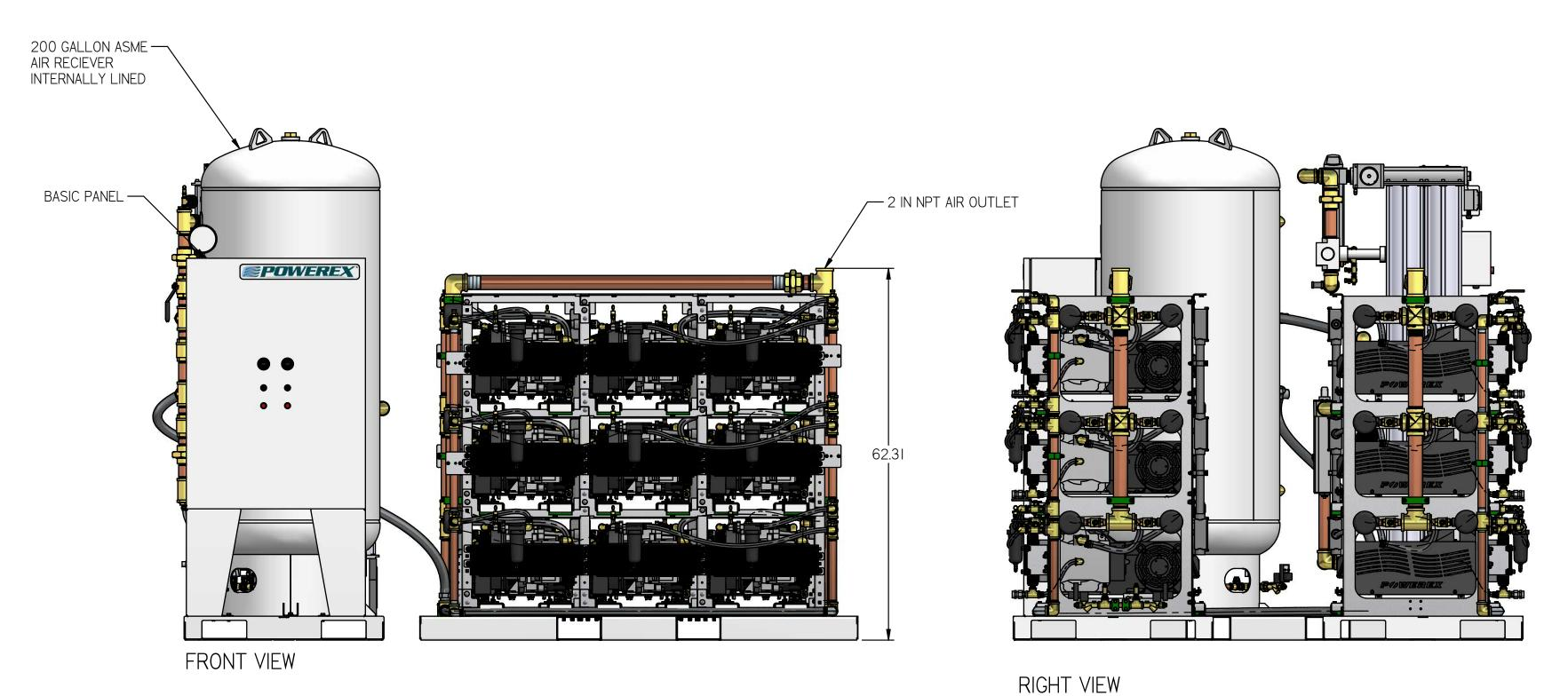
21.71

TOP VIEW

18.38 2 IN NPT AIR OUTLET —



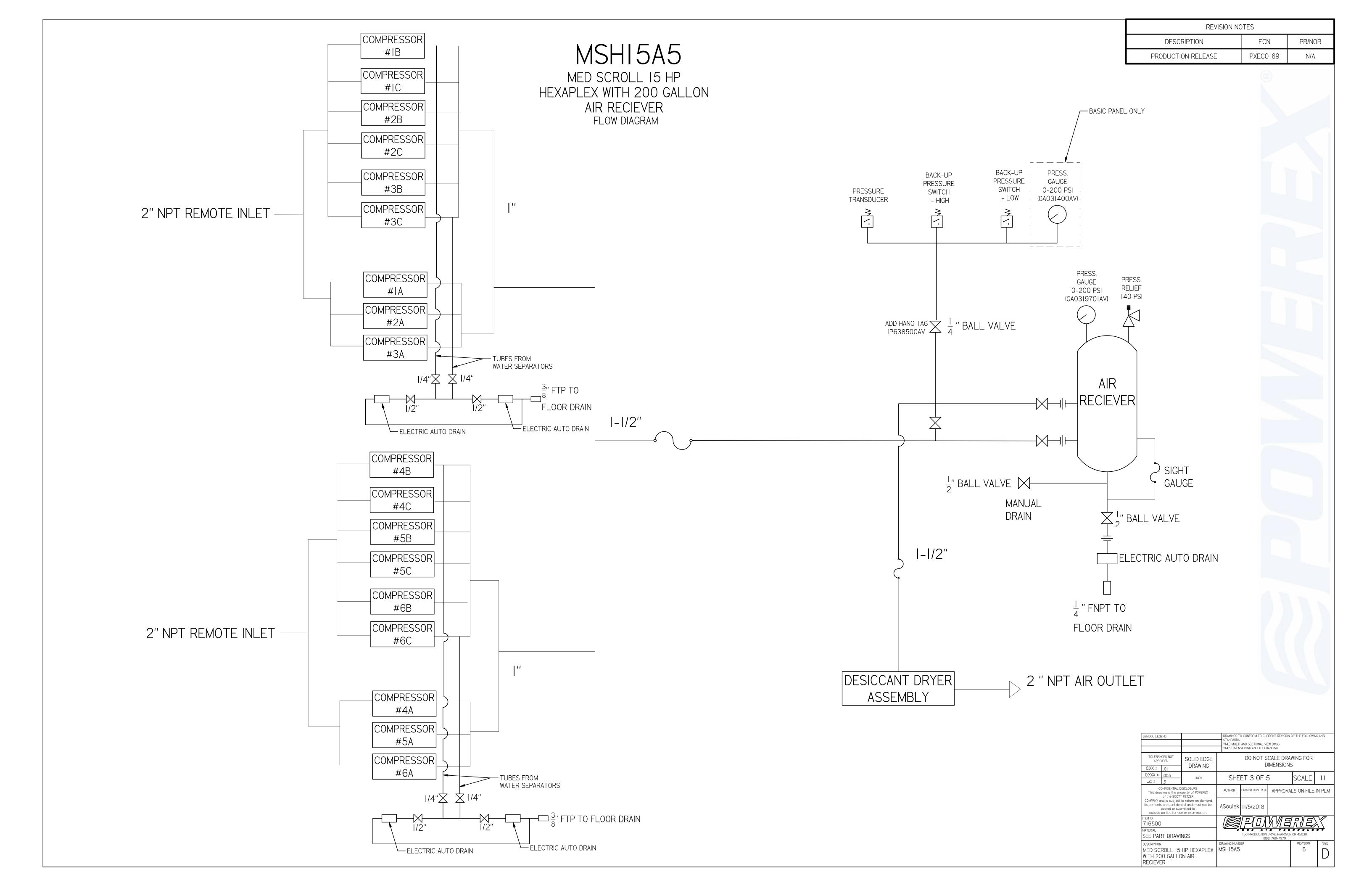




NOTES:
I. APPROX SYSTEM WEIGHT: 7753 LB
2. 24" MINIMUM MAINTENANCE CLEARANCE RECOMMENDED ALL SIDES. CLEARANCE FOR CONTROL PANELSHALL BE IN ACCORDANCE WITH OSHA/NEC REQUIREMENTS

SYMBOL LEG	END		STANDARDS: YI4.3 MULTI	DRAWINGS TO CONFORM TO CURRENT REVISION OF THE FOLLOWING ANSI STANDARDS: YI 4.3 MULTI AND SECTIONAL VIEW DWGS YI 4.5 DIMENSIONING AND TOLERANCING					
TOLERANCES NOT SPECIFIED 0.XX ± .01		SOLID EDGE DRAWING	DO NOT SCALE DRAWING FOR DIMENSIONS						
0.XXX ±	.005	INCH	SHEET 2 OF 5			SCALE	1:14.29		
CONFIDENTIAL DISCLOSURE This drawing is the property of POWEREX of the SCOTT FFT/FR			AUTHOR	ORIGINATION DATE	APPROVA	APPROVALS ON FILE IN PLM			
COMPANY and is subject to return on demand. Its contents are confidential and must not be copied or submitted to outside parties for use or examination.		ASoulek	11/5/2018						
TIEM ID: 716500				PO	WIS	RE)			
MATERIAL: SEE PART DRAWINGS),	I50 PRODUCTION (88	DRIVE, HARRISON 8) 769-7979	OH 45030	• •		
DESCRIPTION MED SCROLL 15 HP HEXAPLEX WITH 200 GALLON AIR RECIEVER			DRAWING NUMB	ER		revision B	SIZE		

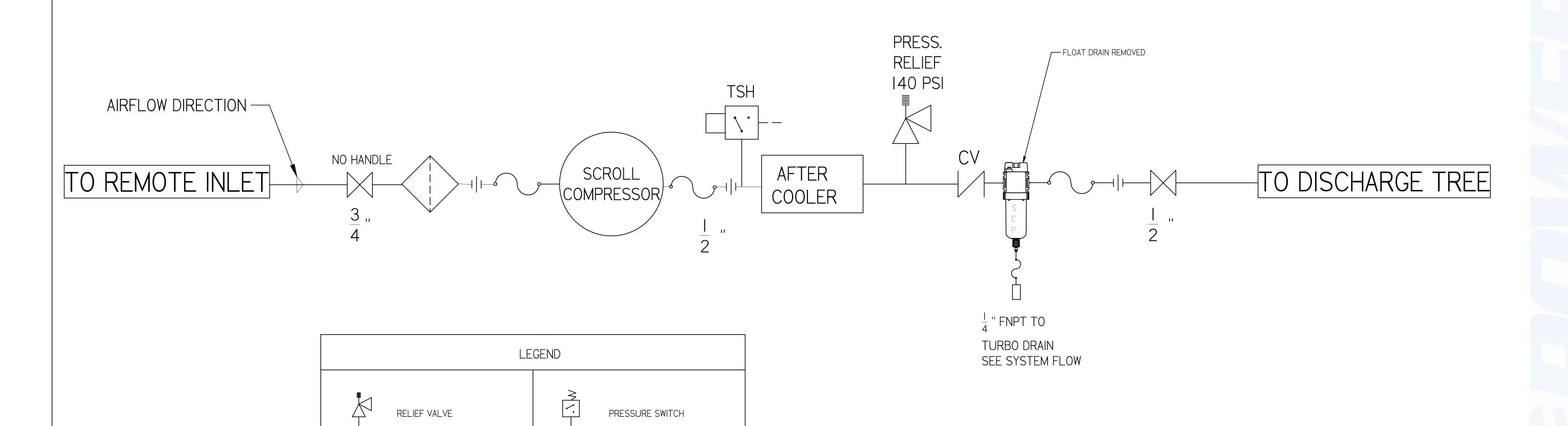
PR/NOR



REVISION NOTES

DESCRIPTION ECN PR/NOR
PRODUCTION RELEASE PXEC0169 N/A

MED SCROLL 15 HP
HEXAPLEX WITH 200 GALLON
AIR RECIEVER
MEDICAL COMPRESSOR
FLOW DIAGRAM



REGULATOR

SEPARATOR

CHECK VALVE

HIGH TEMP SWITCH

FLEX LINE

INTAKE FILTER

AIR FILTER

3 WAY VALVE

CARBON FILTER

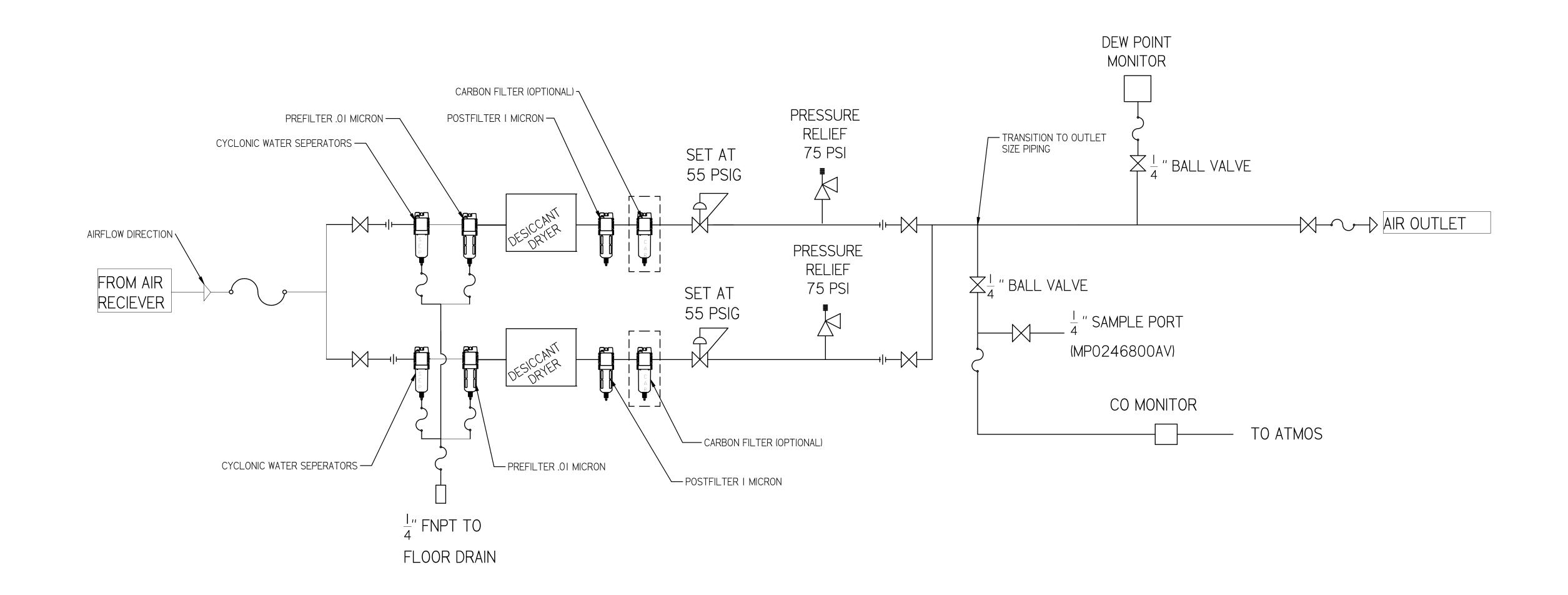
BALL VALVE

SYMBOL LEGEND			DRAWINGS TO CONFORM TO CURRENT REVISION OF THE FOLLOWING ANSI STANDARDS: Y14.3 MULTI AND SECTIONAL VIEW DWGS Y14.5 DIMENSIONING AND TOLERANCING					
TOLERANCES NOT SPECIFIED		SOLID EDGE DRAWING	DO NOT SCALE DRAWING FOR DIMENSIONS					
0.XX ±	.01	DIVAMINO	DIMENSION					
0.XXX ±	.005 5	INCH	SHEET 4 OF 5		SCALE	1:1		
COMPANY of	This drawing is the property of POWEREX of the SCOTT FETZER COMPANY and is subject to return on demand. Its contents are confidential and must not be copied or submitted to outside parties for use or examination.		ASoulek	ORIGINATION DATE	APPROVAL	LS ON FILE	IIN PLM	
716500								
MATERIAL: SEE PART DRAWINGS			150 PRODUCTION DRIVE, HARRISON OH 45030 (888) 769-7979					
	ROLL 15)O GALL(HP HEXAPLEX ON AIR	DRAWING NUME MSH15A5			REVISION B	SIZE	

MSHI5A5

MED SCROLL 15 HP
HEXAPLEX WITH 200 GALLON
AIR RECIEVER
MEDICAL DRYER
FLOW DIAGRAM

REVISION NOTES						
DESCRIPTION	ECN	PR/NOR				
PRODUCTION RELEASE	PXEC0169	N/A				



	PIPE SIZE CHART						
PUMP COUNT	DRYER PLUMBING SIZE	OUTLET PIPE SIZE					
2	1/2"	1/2"					
3	1/2"	["					
4	1/2"	["					
6	["	I-I/2"					
8	["	I-I/2"					
9	["	I-I/2"					
12	I-I/2"	2"					
15	I-I/2"	2"					
18	I-I/2"	2"					

SYMBOL LEG	SYMBOL LEGEND		DRAWINGS TO CONFORM TO CURRENT REVISION OF THE FOLLOWING ANSI STANDARDS: Y14.3 MULTI AND SECTIONAL VIEW DWGS					
			Y14.5 DIMENSIONING AND TOLERANCING					
	NCES NOT CIFIED	SOLID EDGE	DO NOT SCALE DRAWING					
0.XX ±	.01	DRAWING	DIMENSIONS					
0.XXX ±	.005	INCH	SHEET 5 OF 5			SCALE]:l	
<u></u>	.5		31 ILL 1 3 01 3		JUALL	1.1		
-	CONFIDENTIAL DISCLOSURE This drawing is the property of POWEREX of the SCOTT FFT/FR		AUTHOR	ORIGINATION DATE	APPROVALS ON FILE IN PLM			
COMPANY and is subject to return on demand. Its contents are confidential and must not be copied or submitted to outside parties for use or examination.		ASoulek	11/5/2018					
TEM ID: 716500				PO	W/15	RE		
MATERIAL: SEE PART DRAWINGS			I50 PRODUCTION DRIVE, HARRISON OH 45030 (888) 769-7979					
1	ROLL 15 00 GALL(HP HEXAPLEX ON AIR	DRAWING NUME MSHI5A5			revision B	SIZE	