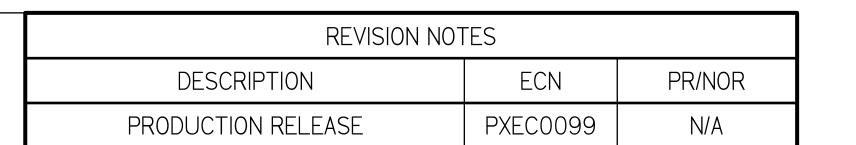
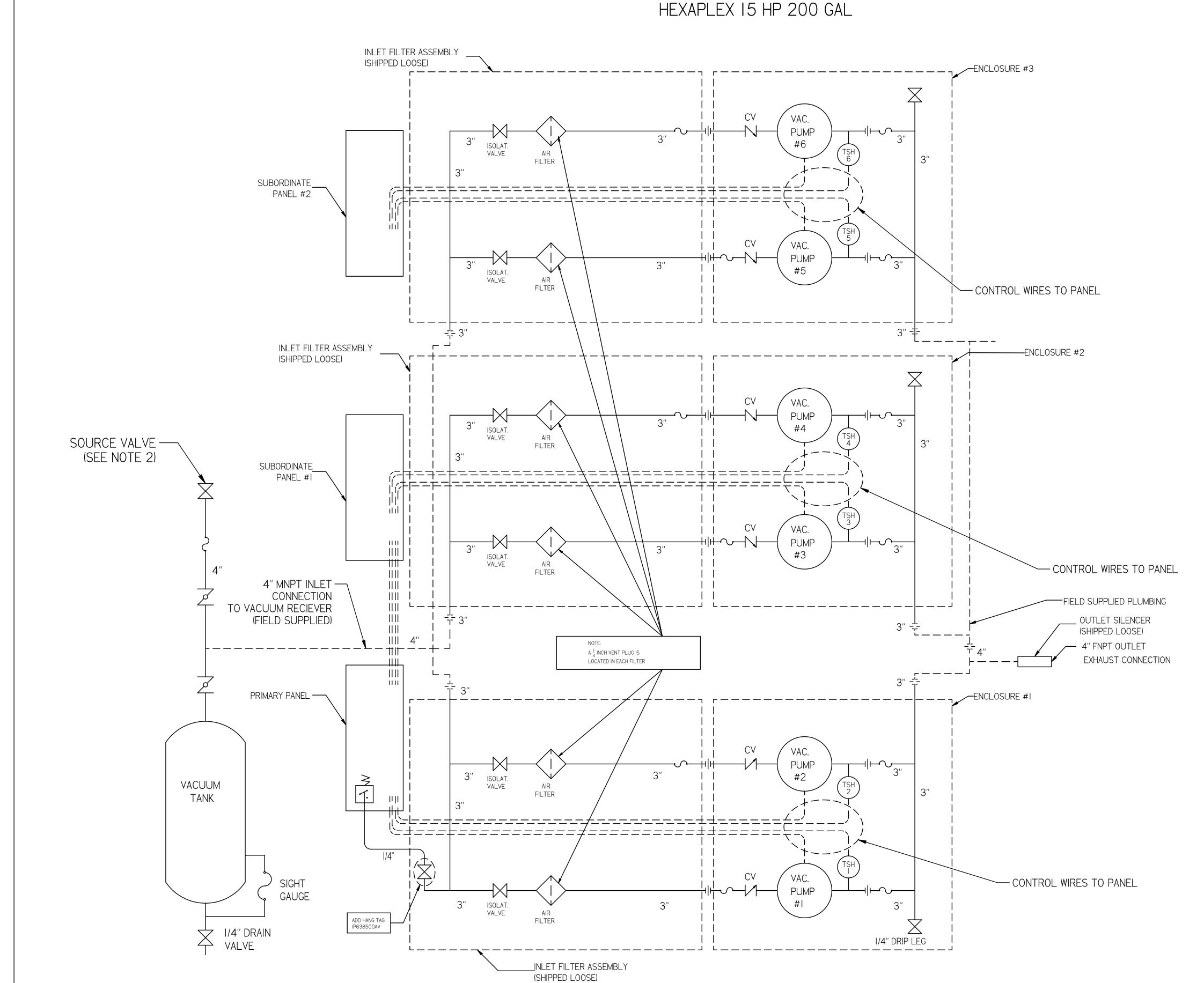


MCEHI505

MED CLAW ENCLOSED

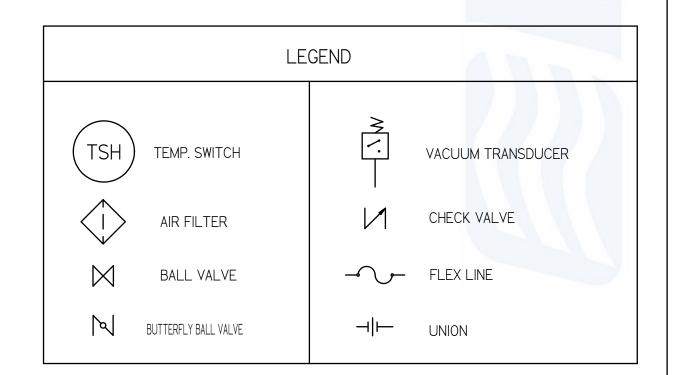




NOTES:

I) TSH - TEMPERATURE SWITCH HIGH

2) PER NFPA THE SYSTEM WILL REQUIRE A
SOURCE VALVE (SUPPLIED BY OTHERS).



SYMBOL LEGEND			DRAWINGS TO CONFORM TO CURRENT REVISION OF THE FOLLOWING ANSI STANDARDS: Y14.3 MULTI AND SECTIONAL VIEW DWGS Y14.5 DIMENSIONING AND TOLERANCING				
TOLERANCES NOT SPECIFIED 0.XX ± .05		SOLID EDGE DRAWING	DO NOT SCALE DRAWING FOR DIMENSIONS				
0.XXX ±	.005	INCH	SHEET 2 OF 2		SCALE	1:1	
CONFIDENTIAL DISCLOSURE This drawing is the property of POWEREX of the SCOTT FETZER			AUTHOR	ORIGINATION DATE	APPROVALS ON FILE IN PLM		
COMPANY and is subject to lts contents are confident copied or subr outside parties for use		to return on demand. ntial and must not be pmitted to	gseaver	1/24/2019			
TTEM ID: 718744				PO	WIB	NE	\
material: N/A			150 PRODUCTION DRIVE, HARRISON OH 45030 (888) 769-7979				
DESCRIPTION MED CLAW ENCLOSED HEXAPLEX 15 HP 200 GAL			DRAWING NUMBER MCEHI505			REVISION B	SIZE