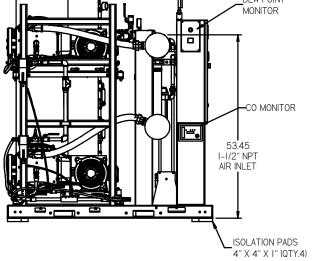
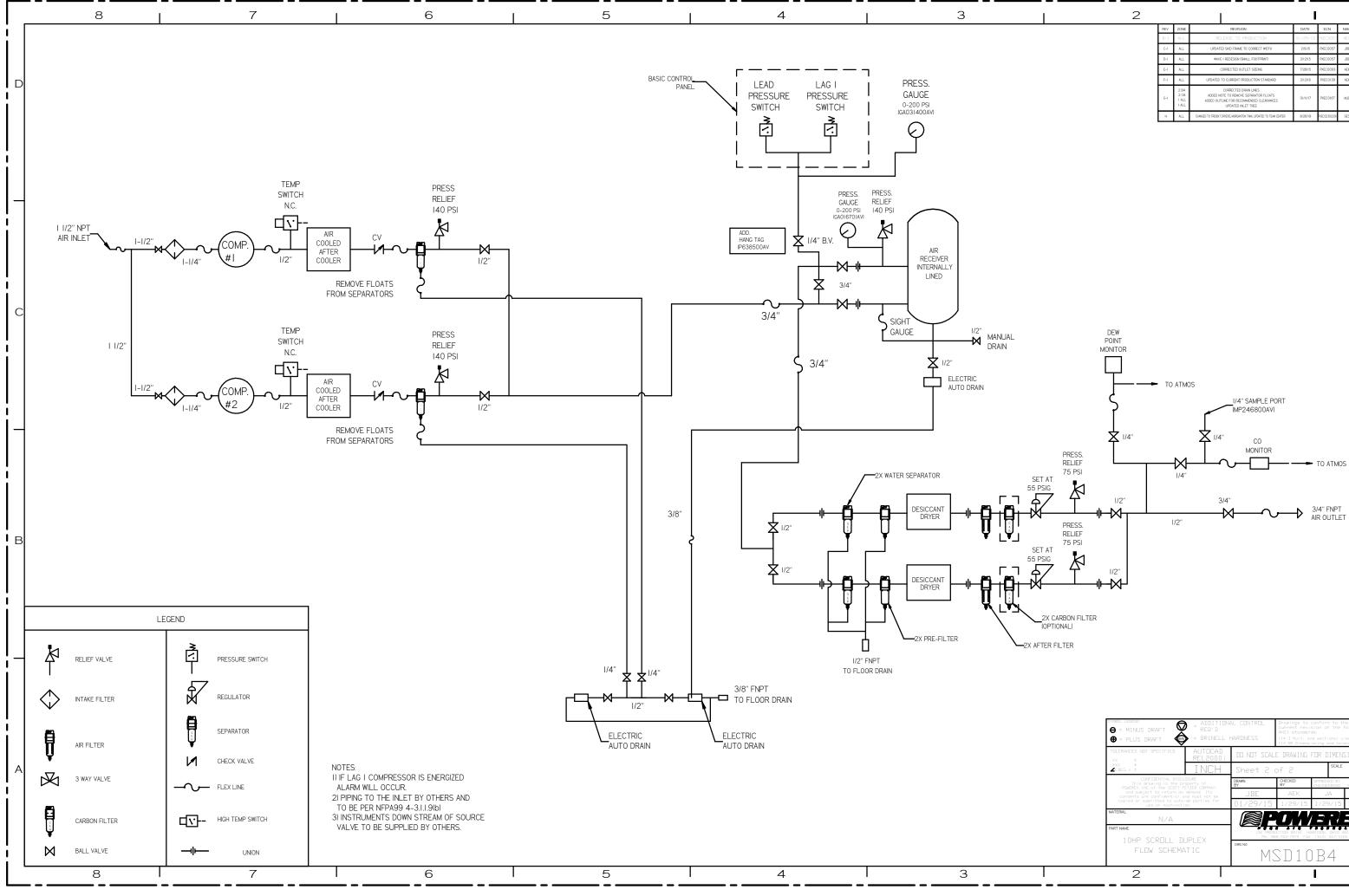


2				 I				
۷								1
	REV	ZONE	REVISION	DATE	ECN	NAME	CHKD	
ł	B-1 C-I	ALL	RELEASE TO PRODUCTION	01/29/15 2/5/15	PXEC0057	AEK JBE	ems Aek	
ł	D-I	ALL	WAVE I REDESIGN ISMALL FOOTPRINTI	2/0/15	PXECO057	JBE	AEK	
ł	E-I	ALL	CORRECTED OUTLET SIZEING	7/28/15	PXEC0093	AEK	GES	
ł	E-I	ALL	UPDATED TO CURRENT PRODUCTION STANDARD	2/12/16	P/EC0139	AEK	GES	_
ľ	G=1	2 B4 2 C6 1 ALL 1 ALL	CORRECTED DRAIN LINES ADDED NOTE TO REMOVE SEPARATOR FLOATS ADDED OUTLINE FOR RECOMENDED CLEARANCES UPDATED IN LET TREE	01/11/17	PXEC0167	MJD	GES	
	н	ALL	CHANGED TO TRIDENT DRYERS, MORGINITON TANK, UPDATED TO TEAM CENTER	8/26/19	PXEC0230,0291	GES	ман	
								С
	I_							_



ВΙ

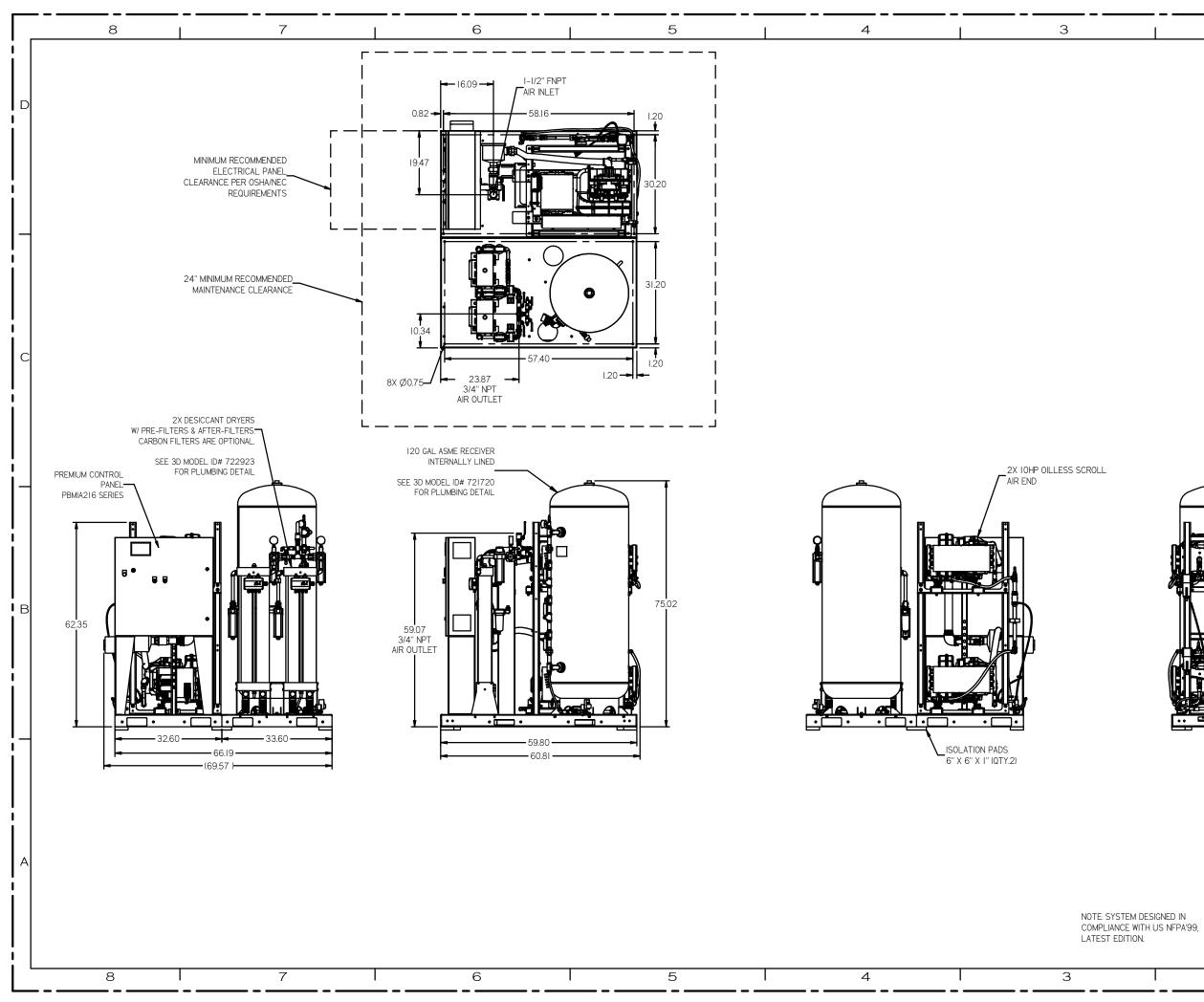
	SYMBOL LEGEND ⊖ = MINUS DRAFT ⊕ = PLUS DRAFT	= ADDITION REQ'D = BRINELL	AL CONTROL HARDNESS	current revi ANSI standar Y14.3 Multi a	conform to t ision of the rds. nd sectional v ioning and tol	following iew dwgs.	
	TOLERANCES NOT SPECIFIED .XX ± .XXX ± (NEG.) ±	AUTECAD REL2000 i	DO NOT SCAL		FOR DIMEN		А
	CONFIDENTIAL DISCL This drawing is the pr POWEREX, INC. of the SCOTT F and subject to return on contents are confidential a	operty of ETZER COMPANY demond. Its nol must not be	DRAWN BY JBE	CHECKED BY AEK	APPROVED BY ENGINEERING JA	1: 14 мғалиякта СТ	
ESIGNED IN	copied or submitted to outsi use or examinati MATERIAL N/A PART NAME	on.	01/29/15	1/29/15	1/29/15	01/29/15 EX	
TH US NFPA'99,	DUPLEX DILLESS 10HP. 120GAL. B DUPLEX DESIG	ASEMOUNT	Ph: 85 DWG NO	DICTION DRIVE, H 18-769-7979 FAX	: (513) 367-31		
	2				I	MSB10B4. dwg	



	·			 I				
2	REV	ZONE						1
	B-1	ALL	REVISION RELEASE TO PRODUCTION	DATE 01/29/15	ECN PXEC0057	AEK	CHKD DMS	ł
	C-1	ALL	UPDATED SKID FRAME TO CORRECT WIDTH	2/5/15	PXEC0057	JBE	AEK	ł
	D-I	ALL	WAVE I REDESIGN ISMALL FOOTPRINTI	2/12/15	PXEC0057	JBE	AEK	ł
	E-I	ALL	CORRECTED OUTLET SIZEING	7/28/15	PXEC0093	AEK	GES	1
	F-I	ALL	UPDATED TO CURRENT PRODUCTION STANDARD	2/12/16	PXEC0139	AEK	GES	
	G-1	2 B4 2 C6 1 ALL 1 ALL	CORRECTED DRAIN LINES ADDED NOTE TO REMOVE SEPARATOR FLOATS ADDED OUTLINE FOR RECOMMENDED CLEARANCES UPDATED IN LET TREE UPDATED IN LET TREE	01/11/17	PXEC0167	MJD	GES	
	н	ALL	CHINGED TO TROENT DRIVERS, MORGANTON TANK, UPDATED TO TEAM CENTER	8/26/19	PXEC0230,0291	GES	MAH	ł
	— то	ATMO	DS					С
								F

SYMBOL LEGEND ⊖ = MINUS DRAFT ⊕ = PLUS DRAFT	= ADDITION REQ'D = BRINELL	AL CONTROL HARDNESS	current rev ANSI standar Y14.3 Multi a	conform to t ision of the rols. nol sectional v ioning and tol	following iew dwgs.		
TELERANCES NET SPECIFIED	AUTECAD REL2000 i	DO NOT SCAL	E DRAWING	FOR DIMEN	ZNDIZ		
. XXX ± 【(DEG.) ±	INCH	Sheet 2	of 2	SCALE	1:14	A	
CONFIDENTIAL DISCL This drawing is the pr POWEREX.INC. of the SCOTT F		DRAWN BY	CHECKED BY	APPREVED BY ENGINEERING	MFG/MRKTG	1	
and subject to return on demand. Its contents are confidential and must not be copied or submitted to outside parties for use or examination.		JBE	AEK	JA	СТ		
		01/29/15	1/29/15	1/29/15	1/29/15	1	
MATERIAL				12:1	EX		
PART NAME 1.0HP_SCRTLL_DUPLEX		ISU PRODUCTION DRIVE, HARRISON, DHIL 45030 Ph: 989-769-7979 FAX: (513) 267-3125					
FLOW SCHEMA			SD1()B4	D		
2				1	MSD10B4. dwg	-	

В



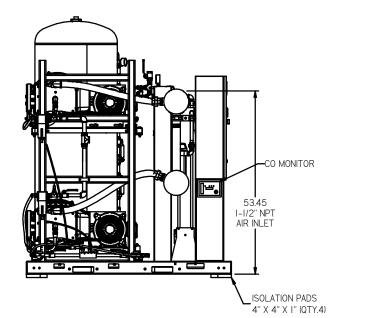




					_			
REV	ZONE	REVISION		ΓE	ECN	NAME	CHKD	
B-1	ALL	RELEASE TO PRODUCTION		9/15	PXEC0057	AEK	ZMG	
C-I	ALL	UPDATED SKID FRAME TO CORRECT WIDTH		/15	PXEC0057	JBE	AEK	
D-I	ALL	WAVE I REDESIGN ISMALL FOOTPRINTI	2/12	/15	PXEC0057	JBE	AEK	
E-I	ALL	CORRECTED OUTLET SIZEING	7/28	1/15	PXEC0093	AEK	GES	
F-I	ALL	UPDATED TO CURRENT PRODUCTION STANDAR	RD 2/12	/16	PXEC0139	AEK	GES	
G+I	2 B4 2 C6 1 ALL 1 ALL	CORRECTED DRAIN LINES ADDED NOTE TO REMOVE SEPARATOR FLOAT ADDED OUTLINE FOR RECOMMENDED CLEARING UPDATED INLET TREE		1/17	PXEC0167	MJD	GES	
Н	ALL	CHANGED TO TRIDENT DRYERS, MORGANTON TANK, UPDATED TO TEL	W CENTER 8/26	5/19	PXEC0230,0291	GES	MAH	

С

вΙ



EYMBOL LEGEND ⊖ = MINUS DRAFT ⊕ = PLUS DRAFT	= ADDITION REQ'D = BRINELL	NAL CEINTREL current revision of the following AUSI standards. HARDNESS 114.3 Multi and sectional view dwgs. 114.3 Multi and sectional view dwgs.				
TOLERANCES NOT SPECIFIED	AUTECAD REL2000 i	DE NET SCAL	.E DRAWING	FOR DIMEN	2 NO 1 2	
. XXX ± 【(DEG.) ±	INCH	Sheet 1	of 2	SCALE	1:14	
CONFIDENTIAL DISCLOSURE This drawing is the property of POWERX_INC of the SCOIT FEIZER COMPANY and subject to return an demand. Its contents are confidential and must nat be		DRAWN BY	CHECKED BY	APPROVED BY ENGINEERING	MFG/MRKTG	
]	AEK	JA	СТ	
copied or submitted to outs use or examinati		01/29/15	1/29/15	1/29/15	01/29/15	
MATERIAL				12:1	EX	
	SODELL		UCTION DRIVE, H			
DUPLEX DILLESS 10HP. 120GAL. B DUPLEX DESIC	ASEMOUNT		SD10)B4	D	
2		-		1	MSD10B4. dwg	

