

Industrial Vacuum System Specification

Large Triplex / Quadplex Systems 15-25 HP

General

The Powerex vacuum system is designed provide vacuum for applications such as laboratories, molding, packaging, printing, and other similar facilities.

Vacuum System

The package shall include one, two, three, or four vacuum pumps and associated equipment, one ASME tank and one control panel. Each pump is factory piped to a common intake manifold. The system shall be completely tested prior to shipment. Depending on the size of the system, the shipment may include up to three skids.

Rotary Vane Vacuum Pump

The vacuum pumps shall be of the rotary vane aircooled design. Each vacuum pump shall be direct driven through a shaft coupling by a TEFC electric motor. Belt drives shall not be permitted. Each vacuum pump shall be air-cooled and have absolutely no water requirements. Each vacuum pump shall have an end (ultimate) vacuum of 29.3" Hg (15 torr). Lubrication shall be provided by an integral, fully recirculating oil supply that is filtered by an automotive type, spin-on oil filter. Non-recirculating (once through) or partial re-circulating oil supply systems shall not be permitted. Each vacuum pump shall be capable of operation with standard SAE 30 weight oil. The oil separation systems hall be integral and shall consist of no less than three stages of internally installed oil and smoke eliminators through which the exhaust gas stream must pass. This system shall consist of bulk separation, oil mist elimination, and smoke elimination, and shall be capable of removing 99.9+ percent of all oil and smoke particles from the exhaust gas stream. Each vacuum pump shall include a built-in, anti-suck-back valve, mounted at the pump inlet, and three sliding vanes. Each vacuum pump shall be equipped with a 10 micron inlet filter for removal of particulates. The vacuum pumps shall be mounted on vibration isolators. The system shall also include a supplementary check valve between the inlet filter and the pump.

Motor

The motor is continuous duty, NEMA rated, C-face, TEFC, suitable for 230/460V, 3 phase, 60 hertz electrical operation.

Receiver

The system shall include an ASME rated receiver rated for full vacuum. The tank shall be equipped with a vacuum gauge and a manual drain.

Control Panel

The system shall include a UL listed control panel in a NEMA 1 enclosure in Simplex, Duplex, Triplex, or Quadplex configurations utilizing a 120V control transformer with fused primary and secondary protection. The control panel also includes the following accessories for each pump: Run time indicator, magnetic starter with 3-leg overload protection and Hand/Off/Auto selector switch. Standard features shall also include minimum run timers via a PLC or time delay relay for each pump and timed lead/lag pump alternation to maintain even run hours on each pump. The lag vacuum pump shall be able to start automatically if the lead vacuum pump fails to operate.

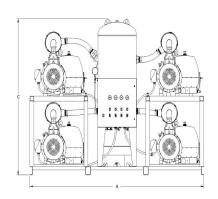
Available Options

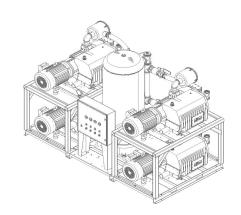
- · Internal tank lining for corrosion resistance
- Tank Sight Gauge
- Exhaust flex hose

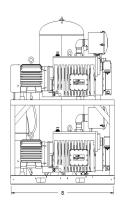


Industrial Vacuum System Specification

Large Triplex / Quadplex Systems 15-25 HP







Industrial Vacuum System Specification																
Model	System HP	Pump HP	SCFM @ 19" Hg	SCFM @ 0" Hg	Tank (Gal) and Configuration	BTU/Hr	dB(A) Level	System FLA		Weight	Dimensions (in)			Tank	Each	Number
								230V	460V	(lbs)	Α	В	С	Inlet	Pump Outlet	of Skids
IBVT1506	45	15 (3)	333	915	240 V	97,539	84	118.4	60.2	5,023	135	70	95.3	3"	3"	3
IBVT2006	60	20 (3)	411	1125	240 V	130,050	84	158	80	5,650	135	70	95.3	3"	3"	3
IBVT2506	75	25 (3)	504	1365	240 V	162,564	84	188	95	5,788	135	70	95.3	3"	3"	3
IBVQ1506	60	15 (4)	444	1220	240 V	130,052	85	157.2	79.6	6,467	135	70	95.3	3"	3"	3
IBVQ2006	80	20 (4)	548	1500	240 V	173,400	85	210	106	7,298	135	70	95.3	3"	3"	3
IBVQ2506	100	25 (4)	672	1820	240 V	216,752	85	250	126	7,483	135	70	95.3	3"	3"	3